

MBTA Quarterly Safety Report

Holly Durso, Director of Transportation Safety Ronald Nickle, Chief Safety Officer January 29, 2018



Draft for Discussion & Policy Purposes Only

Overview

- Regulatory Updates
- Workplace Safety Improvement Initiative
 - Facility Inspections
- Safety Data Review
 - Employee Injuries & Assaults
 - Derailments
 - Bus Collisions
 - Subway & Bus Fatalities
 - Commuter Rail Trespasser Strikes





Regulatory Updates – FTA & DPU Regulatory Changes

- FTA Final Rule State Safety Oversight (49 CFR 674)
 - DPU Revised State Safety Program Standard (220 CMR 151)
 - Increased DPU authority; changed incident reporting thresholds
 - New regulation became effective November 28, 2017
 - MBTA-DPU Transition Team formed January 2018



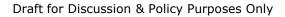


Workplace Safety Improvement Initiative

- Occupational Health & Safety (OHS) Plan
 - Signed by the General Manager on January 17, 2018
- Initiative Development
 - Electrical Safety
 - Confined Space
 - Fall Protection
 - Fire Life Safety/Emergency Egress
 - Facility & Workplace Inspections
 - Hazard Awareness Training
 - Personal Protective Equipment (PPE)
 - Employee Injury Investigations
 - Winter Storm Occupational Safety

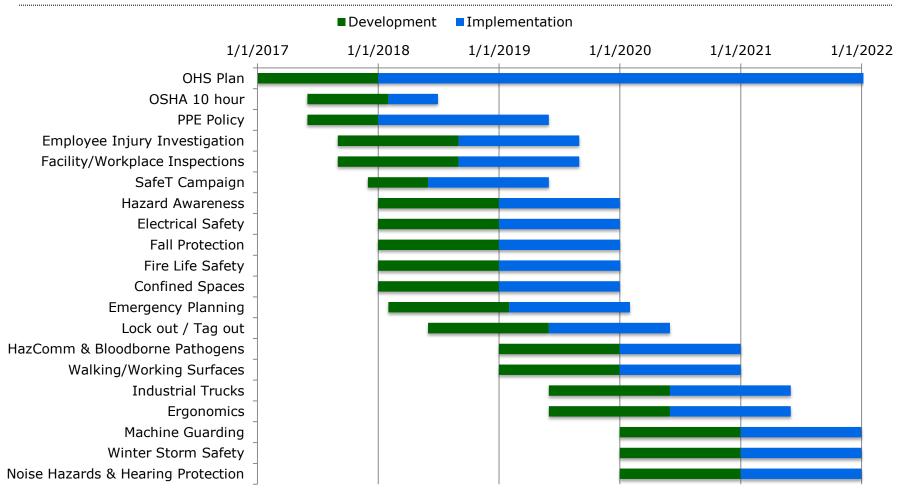








OHS Program Development & Implementation*




*Additional applicable programs & policies will be developed and implemented as identified





Facility Inspections

- MBTA Safety scheduled to inspect 20 facilities
- Working with management to perform and record on-site inspections








Facility Inspections

• Riverside Carhouse Track 8









Facility Inspections

• Riverside Carhouse Track 10

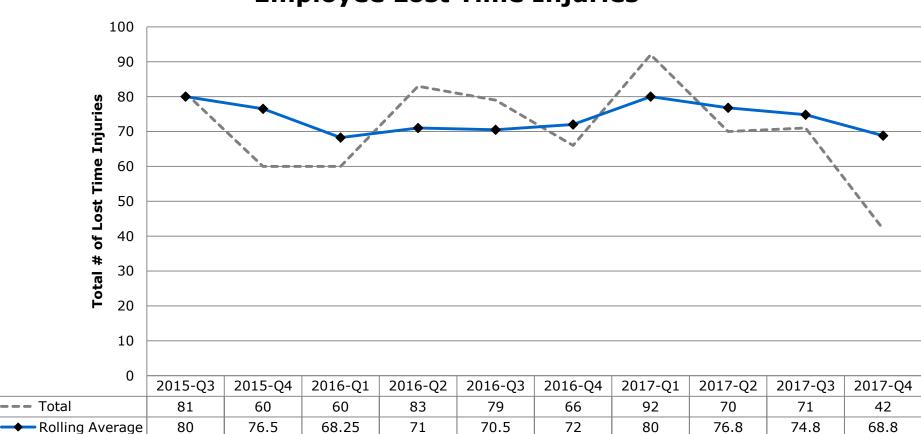








Employee Lost Time Injuries



Employee Lost Time Injuries*

*Totals based on injury reports submitted to MBTA Safety.

December 2017 data is pending final verification with reporting departments and Worker's Comp.





Employee Injuries

husetts Department of Transportation Transit Division

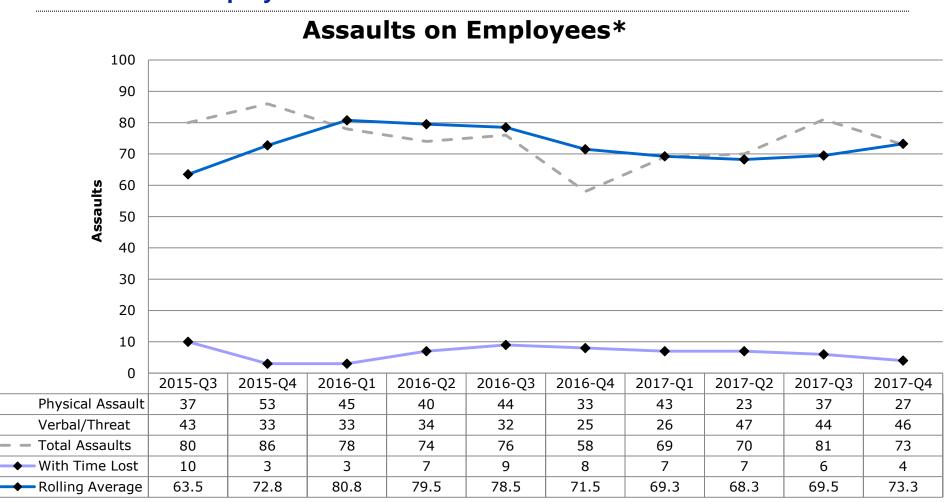
MBTA Safety T

Most Common Lost Time Injured Body Part in 2017*

Most Common Lost Time Injury Types in 2017*

Back	Injury Type	2017 Total	%
Shoulder 14% Finger 6%	Sprains / Strains	164	60%
	Contusion / Bruise	26	9%
	Psychological	16	6%
	Fracture	16	6%
	Cut/Laceration	14	5%
Knee 9% Ankle 10% *Totals based on injury reports submitted to verification with reporting departments and	o MBTA Safety as of Decembe	r 31, 2017 and is per	nding final





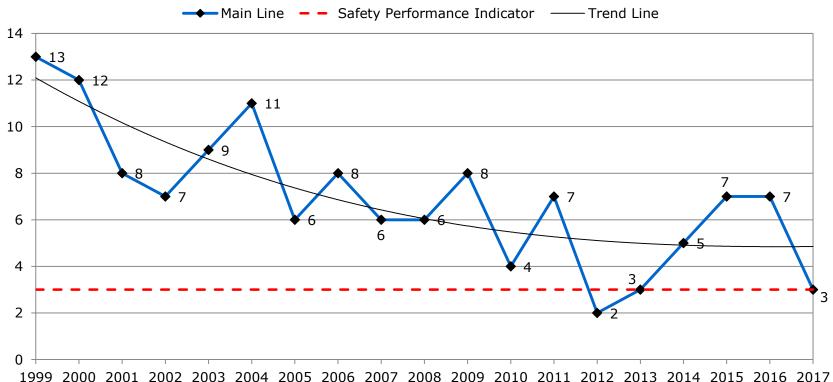
*Totals based on a review of Operations Logs and injury reports submitted to MBTA Safety





Derailments – Data Review

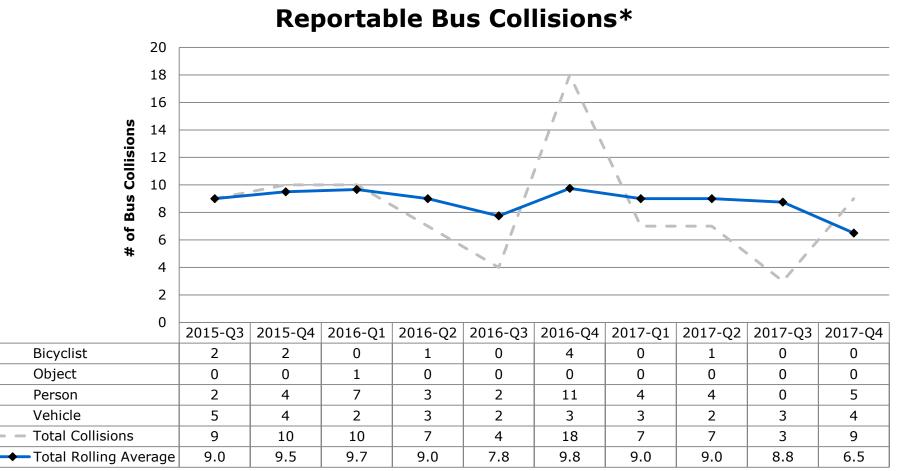
Yearly Main Line Derailments 1999-2017



MBTA Safety has coordinated with Transportation Management to improve Investigation processes & procedures.



Bus Collisions



*Reportable bus collisions are collisions with a person requiring transport to a medical facility, any collision involving three or more transports for medical treatment, or any collision resulting in property damage > \$50,000.

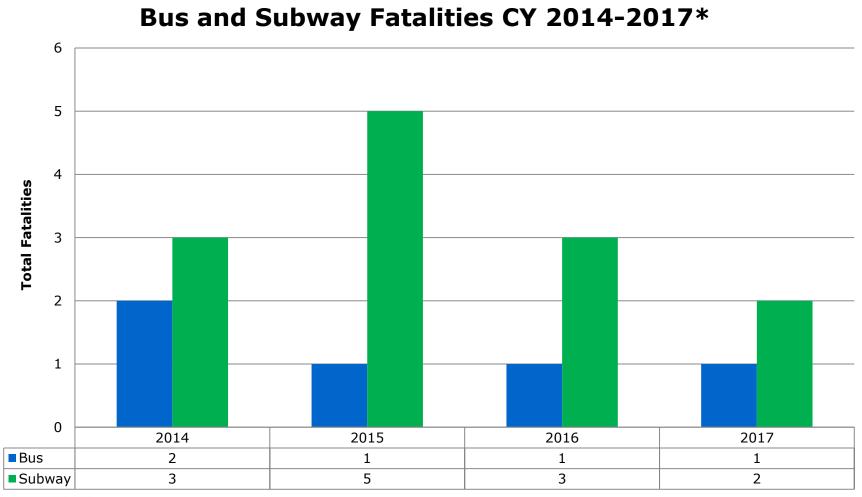


Totals based on a review of Operations Logs and incident reports submitted to MBTA Safety

Draft for Discussion & Policy Purposes Only



Bus & Subway Fatalities – 2014-2017





* Totals are organized by Calendar Year