

Integrated Fleet and Facilities Plan (IFFP)

Part Two: Heavy Rail – Red, Orange, and Blue Lines

November 20, 2017

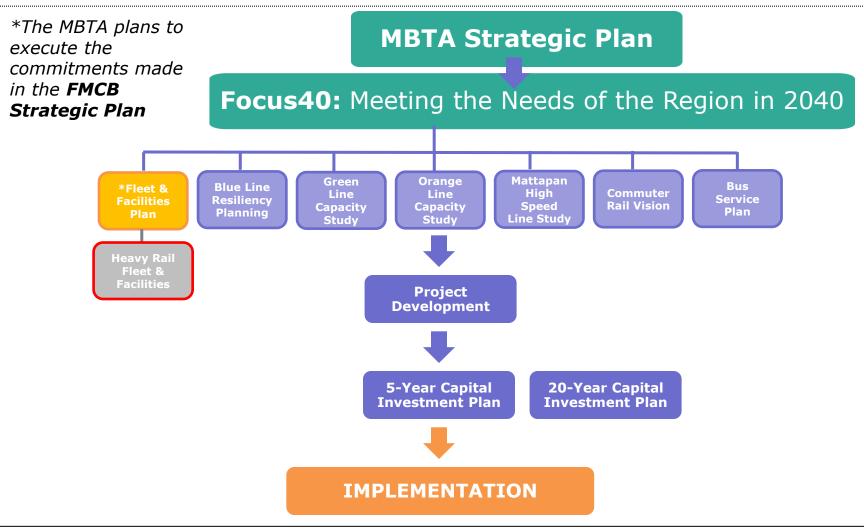


Goals of the Presentation

- Provide briefing on heavy rail fleets and facilities by line
 - Current state of assets
 - Ridership demand
 - Future capacity
 - IFFP investments
- Highlight implementation of Reliability Centered Maintenance (RCM)



Aligned with MBTA Strategic Vision - Focus40 Planning





Approach for Fleet Inventory and Condition

- Fleet and facilities inventory and condition assessment activities performed between January and March 2017
- Consistent with MBTA asset management plan and strategy (MAP-21)
- Physical assessments utilized the FTA 1-5 condition rating scale
- Report cards were prepared summarizing key findings for fleets and facilities

			-	BTA			_	ge Rating:				3.1		
	Evaluation Year 2017		017				T	-						
	Delivered 1993-		93-1994	(24yr	s)	100					with the		*	
	Est. R	letiremen	t 20	020-2024	(27yr	s)							len	
	Quantity 82					-			9	- 11	- 4-	1.3.1		
	Last	Overhaul	20	011					RE	7	1	1	Man Aler	
	Loc	ation(s)	Ca	bot				10		ſ	V.C	IN B	ELRI 4	
	Avg. L	TD Milea	ge 1,	501,682							_		-	
	Asset	Туре	Fuel	Туре		Durrent ollection		Frame		1	Body		Owner:	ship
	□ Light F	Rail	Diese	ic d		hird Rail Dverhead I/A	□Sta	rbon Steel inless Stee iminum her:		⊠Sta Steel □Alu	bon Stee nless minum erglass		Owned Ou ease Contractor Other:	
			1000		B								22	~~
	Brakes	Cab Area	Coupler	Current Collect.		gine / pulsion	Ext. Body	Ext. Lights	Doors	HVAC	Pass. Interior	Roof	Trucks	Unde
_	3.0 • Worr	Area 2.9 1 operato	3.1 r's panels	Collect. 3.0	Pro				Doors 3,4	HVAC 3.7		Roof	Trucks	Equi
Condition	3.0 • Worr • Worr	Area 2.9	3.1 r's panels er seat in lied whee stem	Collect. 3.0 serts els Do	Pro	pulsion	Body 3.1	Ughts 3.0 Peric ne Fuel			interior 3.2	Roof		

ASSET REPORT CARD - RAIL

Blue Line Fleet and Facilities

0727



Inventory and Condition – Blue Line



Blue Line Fleet

Fleet	Age	Total	Condition
	(Years)	Cars	Rating
No. 5	12	94	4.0

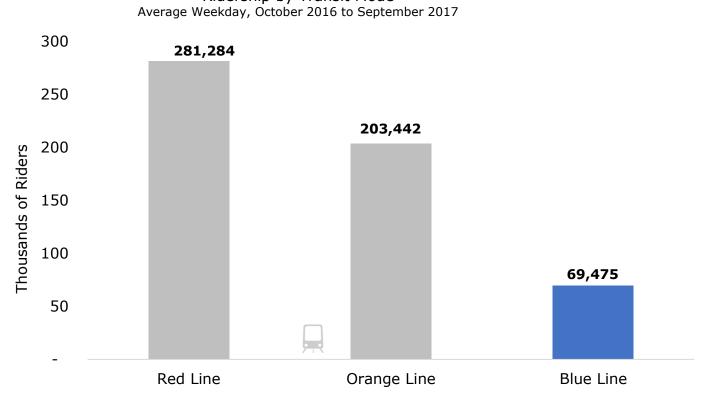
Orient Heights Maintenance Facility

Facility	Age	63 Years	Hoists	;	4	Lifts	2	Pi	its	24
Interior	Shell	Substruct.	Electrical	Fire Prot.	HVAC	Plumbing	Convey.	Shop Equip.	Maint. Bavs	Site
interior	Shell	Substruct.	Liectrical	The Flot.	IIVAC	Fluitibiling	Convey.	ւզաթ.	Days	Sile
3.4	4.0	3.5	3.1	3.0	3.6	3.0	3.0	3.2	3.5	3.2

- Significant upgrades performed at time of Blue Line Fleet procurement (2007)
- Facility continues to be well maintained, with relatively minor issues observed



Heavy Rail Ridership – Blue Line

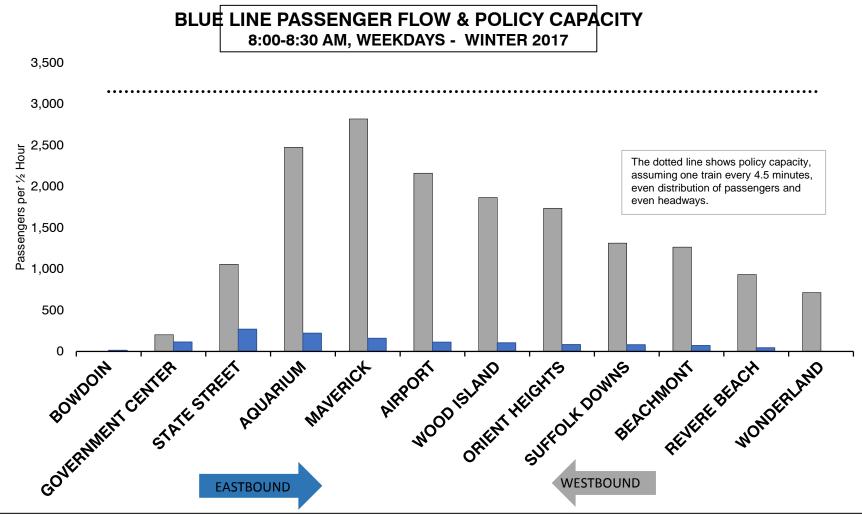


Ridership by Transit Mode

Source: MBTA Back on Track Data



Heavy Rail Peak Capacity and Demand – Blue Line

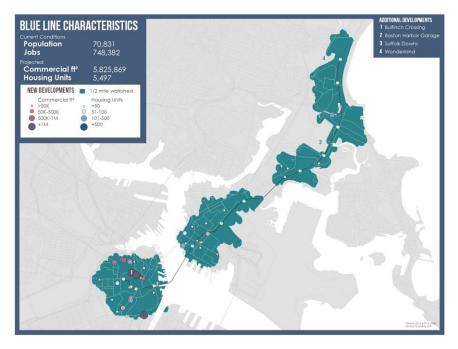


Draft for Discussion & Policy Purposes Only



Blue Line Future Capacity

- Existing operations at 4.5 minute headway provides a 10% room for capacity growth
- Utilizing the existing fleet, an additional 15%
 capacity could be added by:
 - Expanding trainsets
 - Further decreasing headway to 4 minutes
 - Resulting in 25% overall growth
- MassDOT Planning to monitor the pace of corridor development and ridership growth to determine if additional capacity is warranted, outside the existing scope of the IFFP





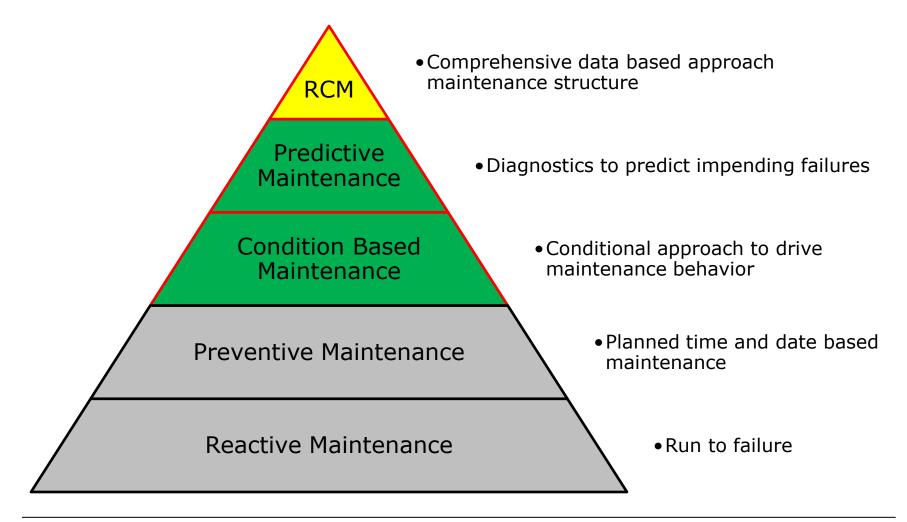
Blue Line Reliability Centered Maintenance (RCM)

- RCM has been implemented on Blue Line since 2014
 - Successful RCM program should allow MBTA to avoid a major midlife overhaul
 - Blue Line program will be a template for new fleets moving forward
 - Approach will be applied to other modes once robust processes are established

What is RCM?...



Reliability Centered Maintenance – Philosophy





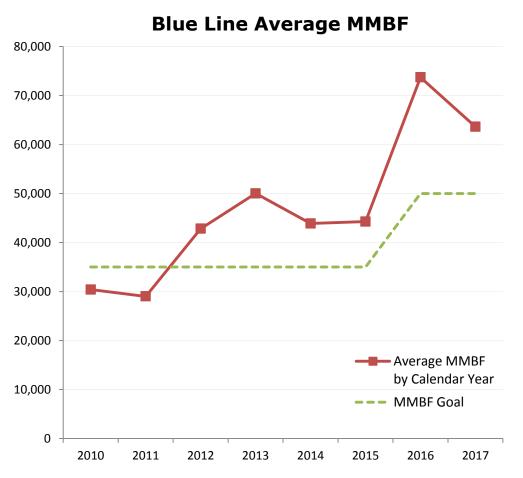
Reliability Centered Maintenance – Benefits

- RCM allows us to control the following
 - Scheduling
 - Planning
 - Costs
 - Monitor program performance
- RCM includes the following
 - Monitor overall fleet performance
 - Recording & evaluating Failures in Service
 - Develop mitigation programs





Blue Line RCM Impacts



- RCM implemented 2014
- Data focused approach
- Reliability increased 68% since implementation
- Failures in services reduced 40%
- Annual, 4, 8, and 10 year programs



Blue Line Fleet and Facility Investment Plan

- Delivery of 94 cars
- RCM program
- Light Overhaul of Blue Line cars

2004 - 2005

Ongoing

2019 - 2021





IFFP Blue Line Investment Impact

Reliability Centered Maintenance Program

Ongoing

- Increase fleet reliability
- Reduce lifecycle costs
- Eliminate major fleet overhauls

Light Overhaul \$54M (Unfunded)

- FY2019 FY2021
- Targeted major systems overhaul
- Increase fleet reliability
- Reduce lifecycle maintenance costs
- Maximize asset lifecycle

Orange Line Fleet and Facilities

IN A PARAMETERS



Inventory and Condition – Orange Line

Orange Line Fleet



Fleet	Age	Total	Condition
	(Years)	Cars	Rating
No. 12	38	120	2.8

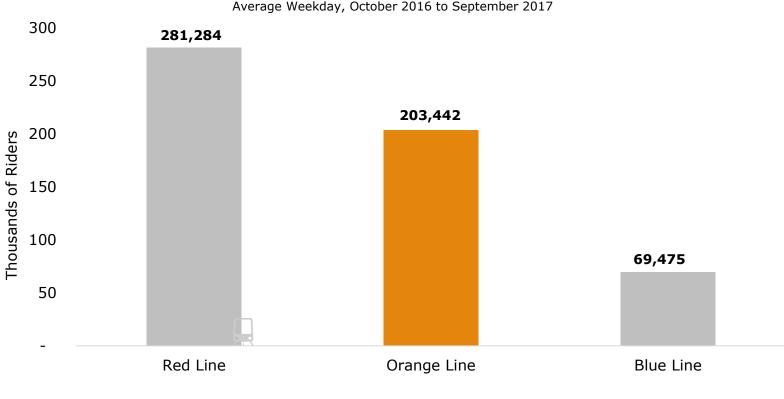
Wellington Maintenance Facility

Facility	Age	42 Years	Hoists	;	2	Lifts	-	Pi	ts	24
Interior	Shell	Substruct.	Electrical	Fire Prot.	HVAC	2 Plumbing	Convev.	Shop Equip.	Maint. Bavs	Site
3.0	1.8	3.0	3.0	3.0	2.2	2.7	3.0	3.0	2.5	2.0

- Overhead cranes and doors are unreliable; heating system prone to frequent failures
- Failing roof system is leaking in several locations
- Significant upgrades are currently underway



Heavy Rail Ridership – Orange Line

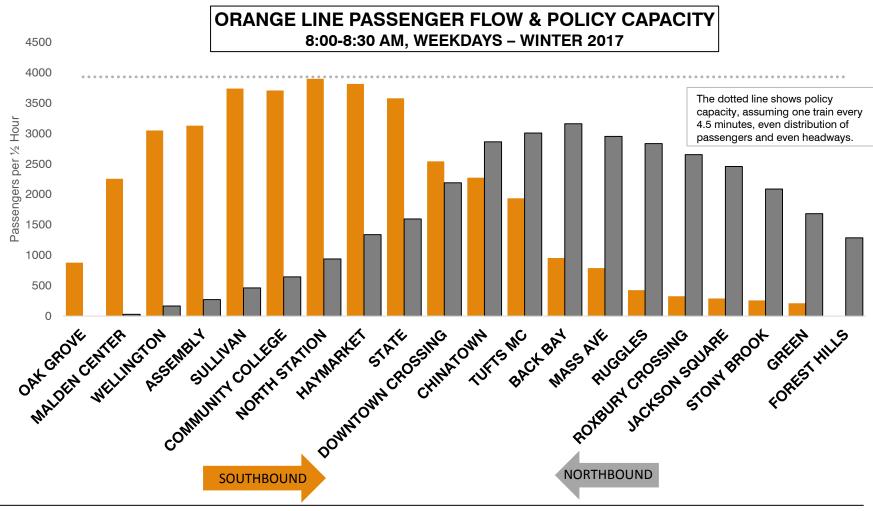


Ridership by Transit Mode Average Weekday, October 2016 to September 2017

Source: MBTA Back on Track Data



Heavy Rail Peak Capacity and Demand – Orange Line

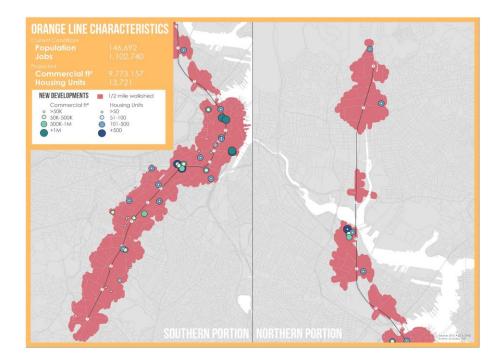


Draft for Discussion & Policy Purposes Only



Orange Line Future Capacity

- Existing operations at 6 minute headway
- Currently operating at or above capacity
- Delivery of new cars and infrastructure investments provides the opportunity for:
 - 4.5 minute headway
 - 10 14 trainsets per hour (peak)
 - 40% capacity increase





Orange Line Fleet and Facility Investment Plan

- Delivery of Pilot Cars December 2017
 Maintenance facility investment program 2018 2021
 Development of RCM program Underway
 Delivery of 152 new cars 2018 2021
 Reliability Centered Maintenance Program 2019 2032
- Light Overhaul of Orange Line Cars



2030+



Orange Line Infrastructure Programs

Wellington Yard Expansion Tracks 33 to 38

Scope: The project will provide additional vehicle storage at Wellington Yard for the expanded Orange Line fleet. Work includes upgrades to track, traction power and signals.

Current Status:

Construction NTP – December, 2016 Construction Substantial Completion – June, 2018

Orange Line Test Track at Wellington Yard

Scope: Upgrade the existing Orange Line Test track to support testing of the Orange Line vehicles.

Current Status:

Construction NTP – June, 2017 Construction Substantial Completion – April, 2018

Wellington Maintenance Facility

Scope: Expand and modernize the existing maintenance facility. Work includes a new electronics room, carwash, MEP systems, lighting, doors, windows, and specialty equipment.

Current Status:

Construction NTP – June, 2017 Construction Substantial Completion – February, 2021

Wellington Yard Rebuild

Scope: Full yard rebuild; including track, traction power and signal upgrades.

Current Status:

Advertisement – December, 2017 Construction NTP - March, 2018 Construction Substantial Completion – March, 2021



IFFP Orange Line Investment Impact

152 New Cars	Maintenance Facility	Reliability Centered	Light Overhaul
\$1,010M	Modernization	Maintenance Program	\$232M
(CIP funded, Red/Orange)	\$257M (CIP funded)	Scope under review	(Unfunded, Red/Orange)
 Increase passenger capacity Improve headways Increase fleet reliability Improve customer experience 	 Increase fleet reliability Reduce maintenance costs Improve technical capabilities 	 Increase fleet reliability Reduce lifecycle costs Eliminate major fleet overhauls 	 FY2030+ Targeted major systems overhaul Increase fleet reliability Reduce lifecycle maintenance costs Maximize asset lifecycle

Red Line Fleet and Facilities



Current Inventory and Condition – Red Line



Red Line Fleet

Fleet	Age (Years)	Total Cars	Condition Rating
Type # 1	48	70	2.9
Type # 2	30	58	3.3
Type # 3	24	82	3.1
Fleet	34	210	3.1

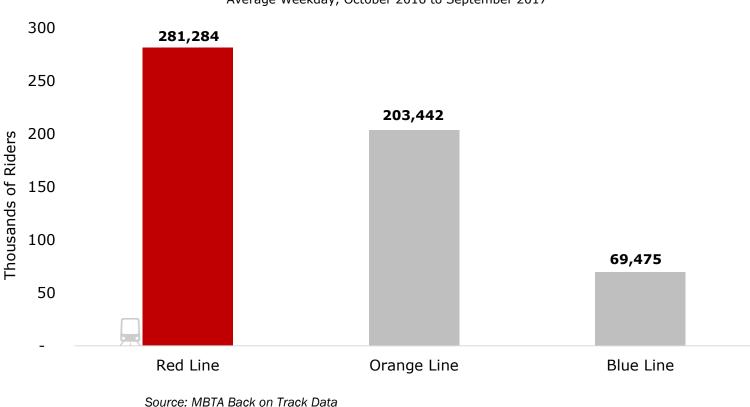
Cabot Maintenance Facility

Facility	Age	45 Years	Hoists	; 2	1	Lifts	4	Pi	ts	24
Interior	Shell	Substruct.	Electrical	Fire Prot.	HVAC	Plumbing	Convev.	Shop Equip.	Maint. Bavs	Site
3.0	2.5	2.7	2.5	3.5	2.8	2.0	3.0	3.2	2.5	3.0

- Overhead cranes and doors are unreliable
- The facility heating and electrical systems in poor condition and unreliable
- Significant upgrades are currently underway



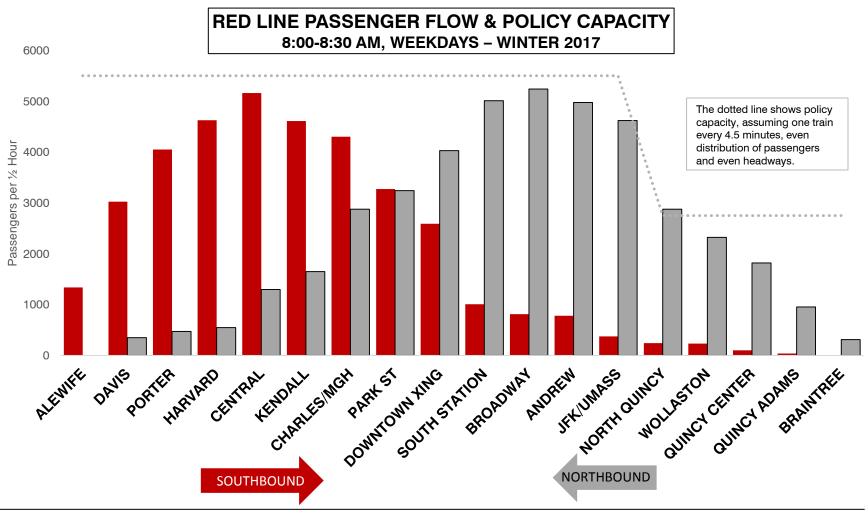
Heavy Rail Ridership – Red Line



Ridership by Transit Mode Average Weekday, October 2016 to September 2017



Heavy Rail Peak Capacity and Demand – Red Line

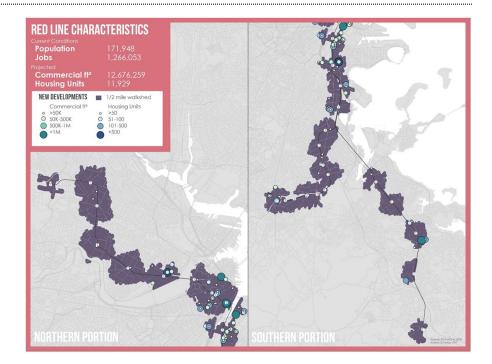


Draft for Discussion & Policy Purposes Only



Red Line Future Capacity


- Existing operations at 4.5 minute headway
- Currently operating at or above capacity
- Delivery of new cars and infrastructure investments provides the opportunity for:
 - 3 minute headway
 - 13 20 trainsets per hour (peak)
 - 50% capacity increase





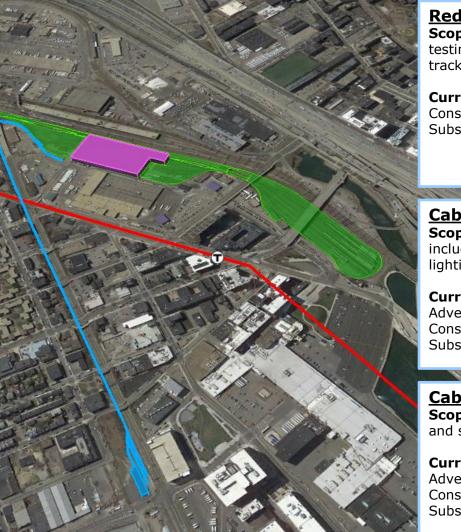
Red Line Fleet and Facility Investment Plan

٠	Delivery of Pilot cars	March 2019
•	Maintenance facility investment program	2019 - 2022
•	Development of RCM program	Underway
•	Delivery of 252 new cars	2019 - 2023
•	Reliability Centered Maintenance Program	2020 - 2032
•	Light Overhaul of Red Line cars	2031+





Red Line Infrastructure Investment Programs



Red Line Test Track

Scope: Construct a 2,500' Test Track to support the testing of the new Red Line vehicles. Work includes new track, traction power and a Vehicle Testing Facility.

Current Status:

Construction NTP – December, 2017 Substantial Completion – March, 2019

Cabot Maintenance Facility

Scope: Modernize the existing maintenance facility. Work includes a new electronics room, carwash, MEP systems, lighting, doors, windows, and specialty equipment.

I SAN AND AND THE

Current Status:

Advertisement – January, 2018 Construction NTP – April, 2018 Substantial Completion – December, 2021

Cabot Yard Rebuild

Scope: Full yard rebuild; including track, traction power and signal upgrades.

Current Status: Advertisement - January, 2018 Construction NTP - April, 2018 Substantial Completion – May 2022



IFFP Red Line Investment Impact

252 New Cars	Maintenance Facility	Reliability Centered	Light Overhaul
\$1,010M	Modernization	Maintenance Program	\$232M
(CIP funded, Red/Orange)	\$242M (CIP funded)	Scope under review	(Unfunded, Red/Orange)
 Increase passenger capacity Improve headways Increase fleet reliability Improve customer experience 	 Increase fleet reliability Reduce maintenance costs Improve technical capabilities 	 Increase fleet reliability Reduce lifecycle costs Eliminate major fleet overhauls 	 FY2031+ Targeted major systems overhaul Increase fleet reliability Reduce lifecycle maintenance costs Maximize asset lifecycle



Key Takeaways

- Red and Orange Line fleet and facility assets are in need of significant investment, which are being addressed by programs currently underway
- Red and Orange Line programs will increase fleet size and help to address current capacity constraints and Focus40 projections
- Potential future growth on Blue Line based on Focus40 projections. Some capacity can be added using existing assets
- Blue Line RCM program has resulted in improved fleet reliability and will be used as a model for future vehicle programs
- Critical maintenance system updates at Wellington and Cabot will improve maintenance efficiency and capacity to support new fleets



Upcoming Presentations (Update)

- Bus December 4th
- Commuter Rail, Ferry, and Paratransit December 11th
- Light Rail (Green Line and Mattapan) December 18th